

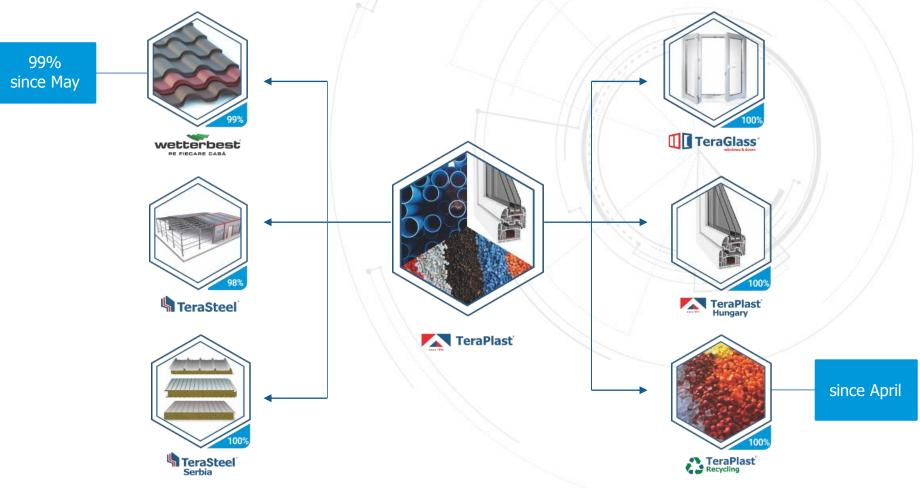
October 29, 2019 **Q3 results**



TERAPLAST GROUP



TeraPlast Group is the largest Romanian producer of construction materials.









KEY FIGURES & HIGHLIGHTS





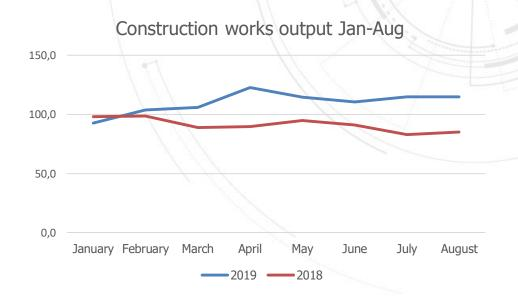


KEY FIGURES & HIGHLIGHTS



Romania:

- In the first 8 months of the year (January-August), the construction sector output increased by 20,6% compared to the same period last year (January-August 2018)
- The biggest increase was registered by the non-residential constructions with a 34,2% increase during January-August 2019 compared to January-August 2018, followed by the residential constructions with 32,2% and civil engineering with 10,7%.
- Market dimension: residential 1bn euros, non-residential 1,5bn euros, civil engineering 2,4bn euros (source: Neomar report according to INS)









KEY FIGURES & HIGHLIGHTS



Q 3

EBITDA

52,8 mil. RON

REVENUE

590,5 mil. RON **EBITDA MARGIN**

8,9%

Q 3

EBITDA

68,3 mil. RON **REVENUE**

719,1 mil. RON **EBITDA MARGIN**

9,5%



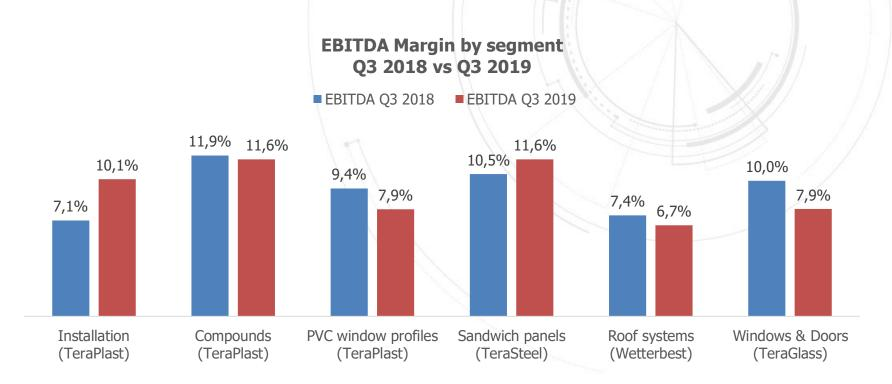
all amounts in thousand RON

	EBITDA Q3 2018	Revenue Q3 2018	% EBITDA Q3 2018	EBITDA Q3 2019	Revenue Q3 2019	% EBITDA Q3 2019
Installation					/	10.101
(TeraPlast)	9.087	128.371	7,1%	18.708	185.095	10,1%
Compounds (TeraPlast)	5.713	48.119	11,9%	5.634	48.636	11,6%
PVC window profiles (TeraPlast)	3.925	41.630	9,4%	3.539	44.851	7,9%
Sandwich panels (TeraSteel)	19.399	185.015	10,5%	25.184	217.582	11,6%
Roof systems (Wetterbest)	12.341	165.741	7,4%	13.576	202.079	6,7%
Windows & Doors (TeraGlass)	2.298	23.011	10,0%	1.652	20.893	7,9%
Total	52.763	591.887	8,9%	68.293	719.136	9,5%



Main EBITDA drivers in Q3/2019:

- TeraPlast & TeraPlast Recycling (+49% compared to Q3 2018) due to infrastructure projects for Installation business line.
- Above average margin for TeraSteel (11,6%) thanks to TeraSteel Serbia reaching maturity, scale-economies and the ability to quickly adapt to the market conditions in terms of raw materials purchasing

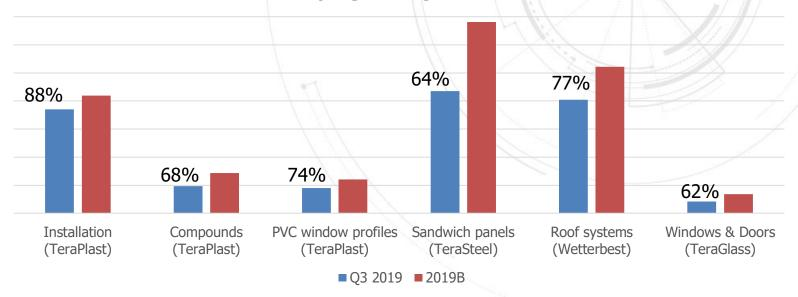




The first nine months of the year reached the top in the Group's history, in terms of both profitability and sales. We are well on track on reaching the budget.

- Q3 2018: 73,5% of the total revenue
- Q3 2019: 73,6% of the total budgeted revenue

Revenue by segment: Q3 2019 vs 2019B



HIGHLIGHTS

TeraPlast, TeraPlast Recycling & TeraGlass



TeraPlast

Growth based on the:

- Operational improvments
- Efficient employment of the production capacities
- Sales of sewage systems and water & gas systems for infrastructure projects
- 40% increase in sales for PVC sewage systems
- 80% increase in sales for polyethylene systems

Starting with April 2019, the recycling business line was transferred to **TeraPlast Recycling**. Sales to 3rd parties started. The recycling business generated during April-September nearly 1,5 million lei in EBITDA.

Several projects where **TeraGlass** is supplier of windows have been postponed for Q3, therefore DIY sales (with lower margins) had higher impact.



HIGHLIGHTS TeraSteel



TeraSteel

Growth based on the:

- Maturity of the Serbian business
- Scale-economies & efficient supplying strategy
- New markets through mineral wool sandwich panels
 & Lead turnkey halls
- Consolidation of the distribution network in the CEE area



HIGHLIGHTS Wetterbest



Wetterbest

- The new production unit, which will increase the production capacity by 30% is finished.
- Relocation of the activity is ongoing and will be completed by the start of 2020 high season.
- Operational expenses aimed to support the future development (wages increase, brand promotion & domestic presence in center & northern areas) impacted the EBITDA.
- Priorities: consolidating the domestic presence, new partnerships, logistics & production flow efficiency due to relocation.

In May 2019, TeraPlast reached 99% in equity stake in Wetterbest, the cost of the investment being over 80 million lei.









The present material is intended for informational purposes only and aims at presenting Teraplast SA and its businesses in an objective manner.

The present material may not be reproduced, summarized or disclosed, in whole or in part, without the prior written authorization of Teraplast SA,

Teraplast SA reserves the right to change the content and structure of the present material at any time without prior notice.

While Teraplast SA makes every effort to present accurate and reliable information in the present material, it does not guarantee the accuracy and

completeness of the information contained herein. Use of such information is voluntary, and reliance on it should only be undertaken after an independent review of its accuracy, completeness, efficiency, and timeliness.

Teraplast SA can not be held responsible for errors or any consequences arising from the use of information contained in the present material. ©2018 Teraplast SA. All rights reserved.